IBIS-AMI and Co-Optimization

Todd Westerhoff, Walter Katz, and Mike LaBonte January 2015



Optimization

http://en.wikipedia.org/wiki/Mathematical optimization



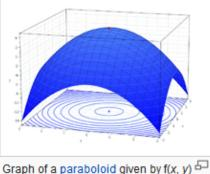
Mathematical optimization

From Wikipedia, the free encyclopedia (Redirected from Optimization)

"Optimization" and "Optimum" redirect here. For other uses, see Optimization (disambiguation) and Optimum (disambiguation).

In mathematics, computer science, economics, or management science, mathematical optimization (alternatively, optimization or mathematical programming) is the selection of a best element (with regard to some criteria) from some set of available alternatives.^[1]

In the simplest case, an optimization problem consists of maximizing or minimizing a real function by systematically choosing input values from within an allowed set and computing the value of the function. The generalization of optimization theory and techniques to other formulations comprises a large area of applied mathematics. More generally, optimization includes finding "best available" values of some objective function given a defined domain (or a set of constraints), including a variety of different types of objective functions and different types of domains.



 $= -(x^{2} + y^{2}) + 4.$ The global maximum at (0, 0, 4) is indicated by a red dot.

2



Other Terms ...



Link Trainer

From Wikipedia, the free encyclopedia (Redirected from Link Training)

The term Link Trainer, also known as the "Blue box" and "Pliot Trainer⁴¹ is commonly used to refer to a series of flight simulators produced between the early 1930s and early 1950s by the Link Avaitain Devices, Inc, founded and headed by Ed Link, based on technology he ploneered in 1929 at his family's business in Binghamton, New York. These simulators became famous during World War II, when they were used as a key pilot training aid by almost every combatant nation.

The original Link Trainer was created in 1929 out of the need for a safe way to teach new pilots how to fly by instruments. A former organ and nickelodeon builder, Link used his knowledge of pumps, valves and beliows to create a flight simulator that responded to the pilot's controls and gave an accurate reading on the included instruments. More than 500,000 US pilots were trained on Link simulators,^[2] as were pilots of nations as diverse as Australia, Canada, Germany, United Kingdom, Israel, Japan, Pakistan and the USSR.



Link trainer in use at a British Fleet Air Arm station

The Link Flight Trainer has been designated as a *Historic Mechanical Engineering Landmark* by the American Society of Mechanical Engineers.^[2] The Link Company, now the Link Simulation & Training division of L-3 Communications, continues to make aerospace simulators.^[3]

Link Training

3

Backchannel (disambiguation)

The page "Co-Optimization" does not exist.

For search help, please visit Help:Searching.

Co-Optimization

see whether the topic is already covered.

From Wikipedia, the free encyclopedia

A backchannel is a real-time online conversation using networked computers that takes place alongside live spoken remarks.

Backchannel may also refer to:

- Return channel, a low-speed, or less-than-optimal, telecommunications transmission channel in the opposite direction to the main channel
- Backchanneling, the method a malicious malware program uses to secretly communicate to command and control servers from a compromised computer
- Track II diplomacy, an unofficial channel of communication between states or other political entities
- · Backchannel (linguistics), listener responses that can be both verbal and non-verbal in nature
- Backchanneling, an organizational practice in business that involves bypassing recognized or official chains of command in order to create vulnerability^[clarification needed] at the level(s) skipped

Back Channel

We Are Signal Integrity

IBIS-AMI and Co-Optimization

Scenario #1: SerDes IP <u>with</u> Hardware Backchannel

- Model SerDes hardware that uses run-time communication to co-optimize TX & RX settings
 - AMI models implement hardware optimization protocol as closely as possible to predict how hardware will converge
 - Implies that results are optimization path-dependent and may be a local (i.e. non-global) optimum
- Designer's Questions:
 - Will this link converge?
 - Do we need specific presets to ensure convergence?
 - What will the trained margins be?



Scenario #1 Requirements

- 1. TX & RX models emulate hardware protocol
 - Models must communicate at simulation run-time
- 2. Report optimized margins (eye height, width, etc.)
- 3. Cross-vendor support
- 4. Report optimized IP settings (taps, etc.)
- 5. Constrain solution based on IP capabilities
- 6. Init and GetWave-based optimization
- 7. Support hardware starting point (presets)
- 8. Support multiple protocols with one model
- 9. Support private protocols
- 10. Probes work correctly (TX EQ from TX)



Scenario #2: SerDes IP <u>without</u> Hardware Backchannel

- Optimize TX/RX setting for SerDes hardware that does not use hardware run-time optimization
 - AMI models perform co-optimization <u>beyond</u> what hardware can do at run-time
 - Implies that results are optimization path-independent and seek to provide a global optimum
 - Implies optimization <u>in addition to</u> what a device can do by itself (i.e. DFE tap adaptation)
- Designer's Questions:
 - Can this link work with this IP?
 - How should IP be configured?
 - What will the margins be?



6

Why Scenario #2?

- Provide a starting point for lab validation
- Optimize settings for individual links at the system level
 - As opposed to "bucketing by length"
- Eliminate need to run "blind sweep" simulations



7

Scenario #2 Requirements

- 1. Report optimized IP settings and margins
- 2. Cross-vendor support
- 3. Provable methodology
 - Ability to validate results independently
- 4. High performance optimization
 - Optimize 4,000 links overnight
- 5. Constrain solution based on IP capabilities
- 6. Support private protocols
- 7. Probes work correctly
- 8. User-selectable optimization criteria
 - Defined objectives and constraints



Terminology

- Adaptation When AMI models change their behavior (EQ, clock recovery) on a bit by bit basis in time-domain simulation
- Eye Quality Metric (EQM) Computed measure of eye quality at the RX decision point, such that different scenarios can be evaluated and the best case identified
- Self-Optimization When an RX adjusts it internal behavior based on an internal EQM to optimize its settings
- **Co-Optimization** Simultaneous adjustment of TX / RX settings to optimize EQM, usually at the RX decision point
- Co-Optimization by proxy Where one device provides the EQ that would normally be provided by another. In AMI this normally occurs with TX EQ disabled and the RX providing the TX (LTI) equalization in the TX's place

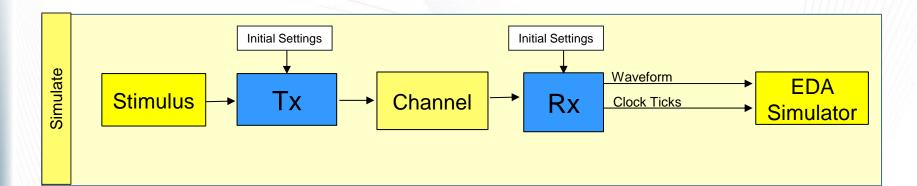


9

Key Questions

- What is being optimized?
- Who does the optimizing?
- What optimization algorithm?
- Local or global optimum?

No Optimization



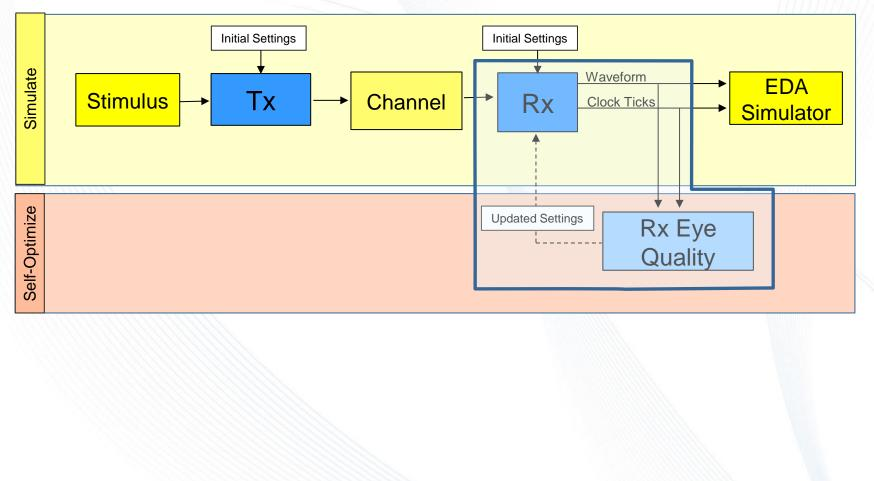


IBIS-AMI and Co-Optimization

© SiSoft 2014



Self-Optimization





© SiSoft 2014



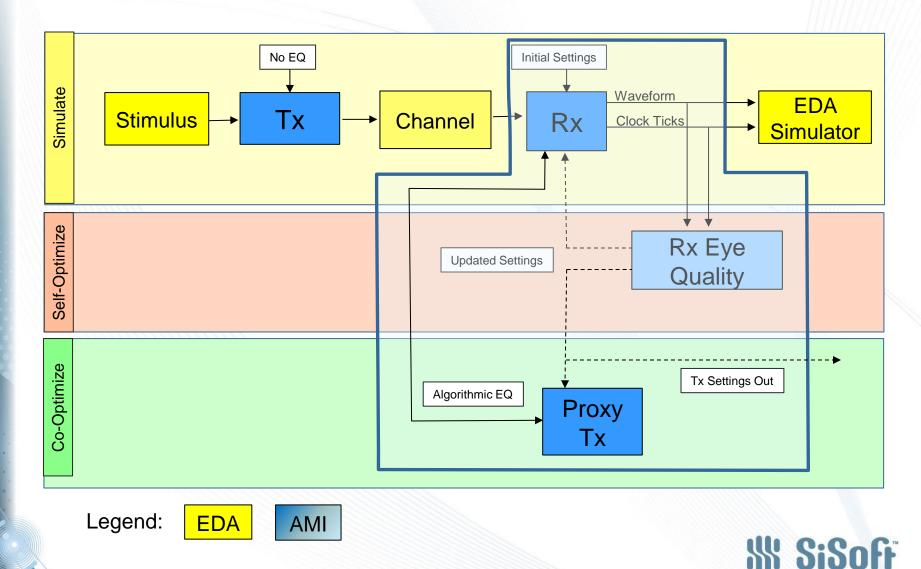
Co-Optimization by Proxy

- Special case using matched pair models:
 - TX equalization is disabled
 - RX provides TX equalization in place of TX
 - RX co-optimizes itself and proxy TX settings
 - Optimized TX settings are reported
 - Subsequent analysis used to verify TX settings
- Requires no changes to existing AMI flows
- RX has detailed knowledge of TX EQ
 - Only works for paired TX / RX models
 - Limited / no cross-vendor support



13

Co-Optimization by Proxy



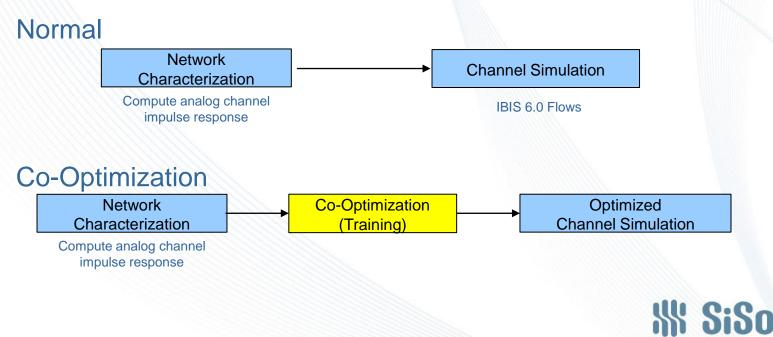
IBIS-AMI and Co-Optimization

© SiSoft 2014

We Are Signal Integrity

Co-Optimization - Analysis Flow

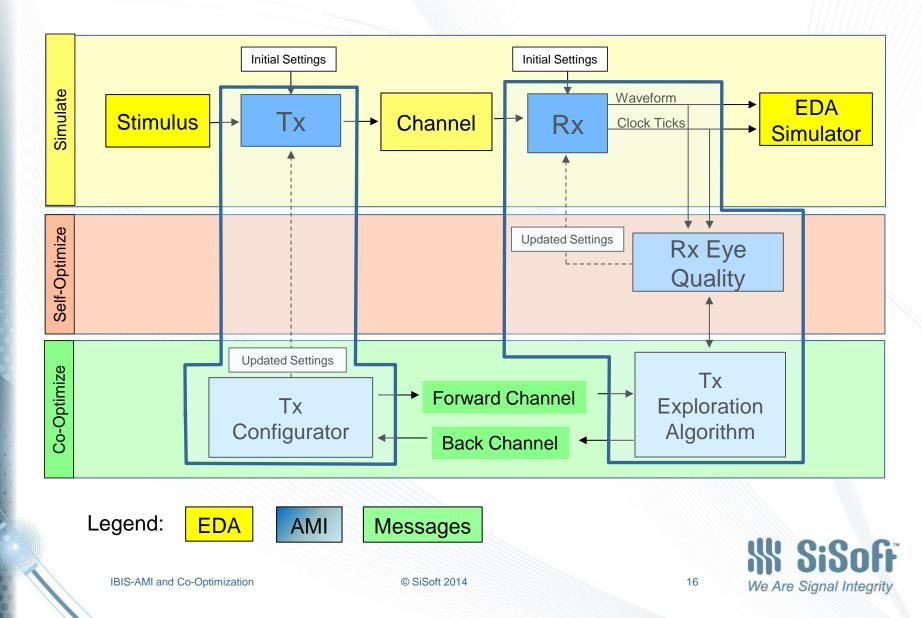
- In hardware, co-optimization (link training) precedes normal system operation.
- We believe that simulation-based co-optimization should follow the same pattern



15

We Are Signal Integrity

Co-Optimization



Key Questions

- What is being optimized?
 - Eye Quality –quantitative metric determined by the RX model based on looking at its own behavior. Does not have to be rigorously defined or even reported.
- Who does the optimizing?
 - The RX model
- What optimization algorithm?
 - Scenario #1 an algorithm internal to the RX model that follows the hardware protocol as closely as possible
 - Scenario #2 an algorithm internal to the RX model
- Local or Global optimum?
 - Scenario #1: Local
 - Scenario #2: Local or Global



17

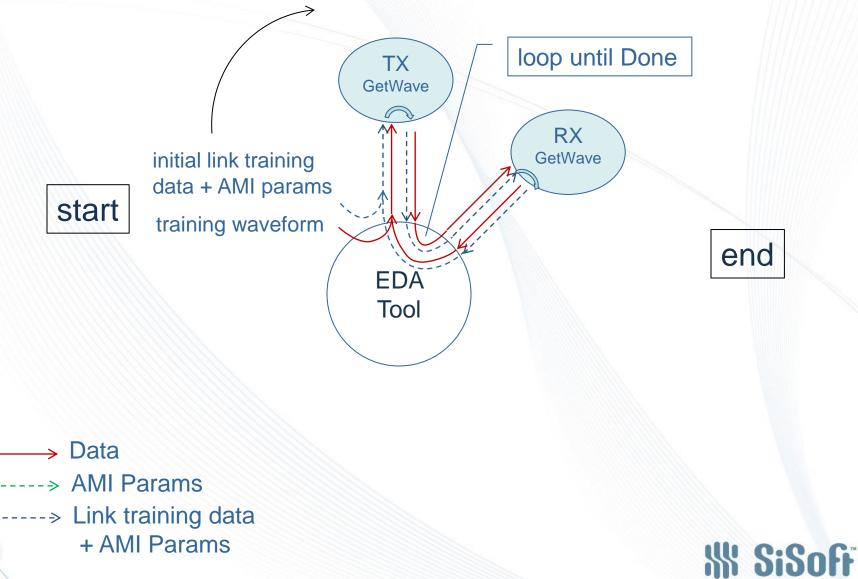
Analysis Mode Requirements

- Emulate hardware training protocol as closely as possible (Scenario 1, requirement 1)
 - Requires training be performed using bit by bit waveform processing (GetWave)
- High performance Co-Optimization (Scenario 2, requirement 4)
 - Requires training be performed using impulse response processing (Init)



18

Time Domain Link Training



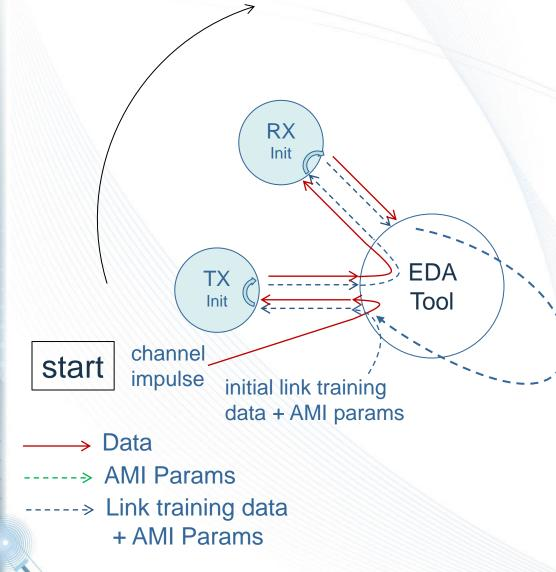
IBIS-AMI and Co-Optimization

© SiSoft 2014

19

We Are Signal Integrity

Statistical Link Training



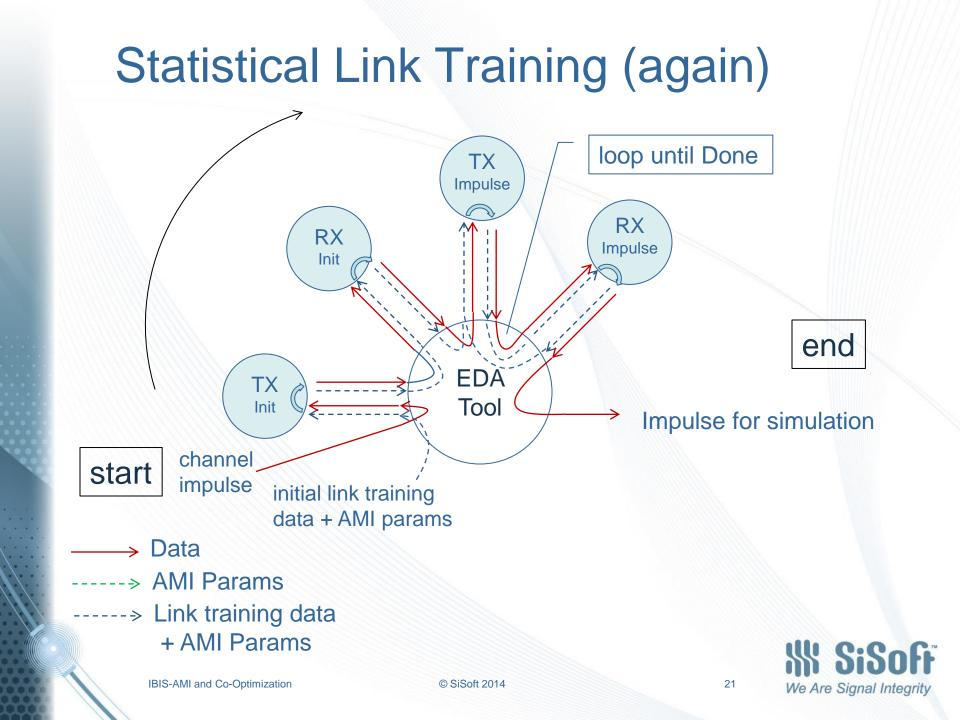
Problem: We need to call AMI_Init again, but it can be called only once.

Solution: New function AMI_Impulse with same signature as AMI_Init: X Initialize Params In/Out Impulse response

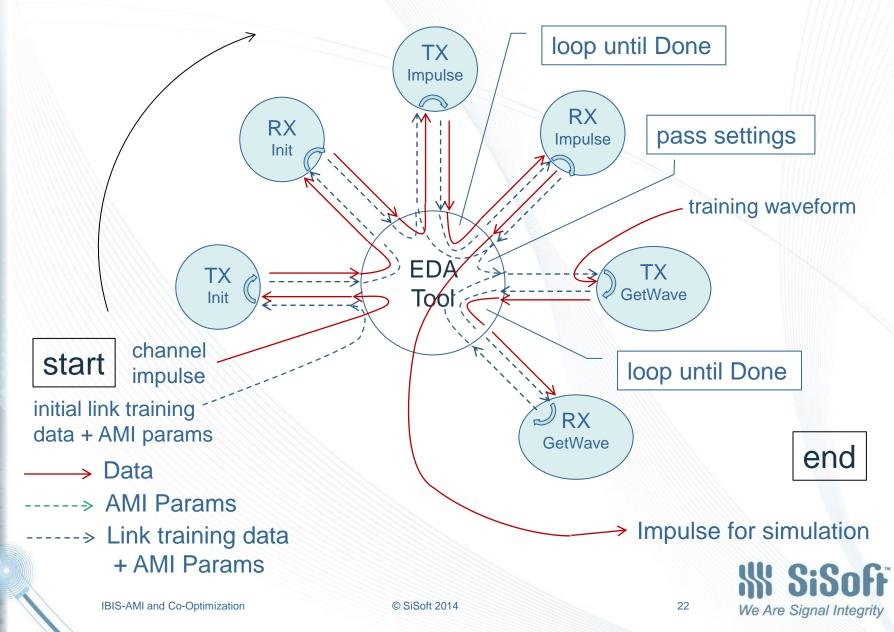
20

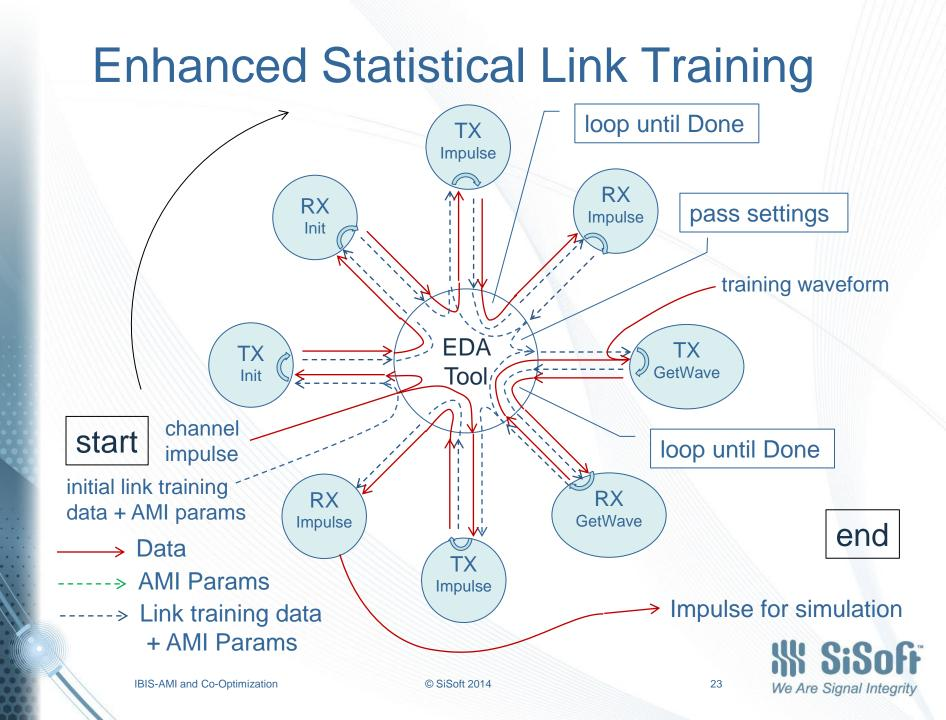


IBIS-AMI and Co-Optimization



Statistical / Time-Domain Link Training





We Are Signal Integrity